HEADLINE FIGURES

Number of children in care on the last day of September

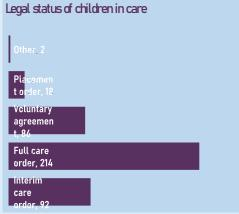
412

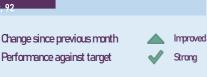
Target: Below 484

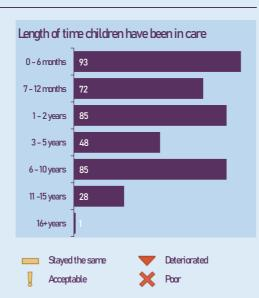


Staffing

	Staff	Average Caseload	Change	Performance
Family Safeguarding Qualified social workers	28	16		-
Children in Care Qualified social workers	18.3	20		-
Leaving Care Personal Advisors	8	20		-
Independent Reviewing Officers	6	66	-	-







SERVICE STANDARDS

% of child in care reviews which were held on time (year to date, and during each month)

99.6%





% of child in care statutory visits which were carried out on time (year to date, and during each month)

92.5%

Target: Above 98%

HOME

Home stability

10.4%

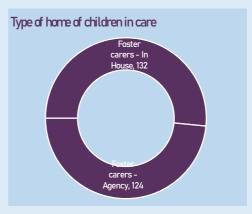
Target: below 8%

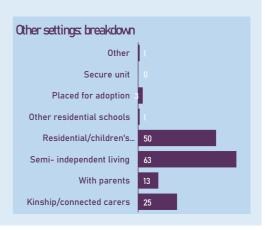
10.4% of children in Peterborough's care had 3 or more different homes in the last 12 months.

Out of those children who have been in care for over 2.5 years, 68.0% have been in their current home for two or more years.

68.0%

Target: above 70%





69.4%





2022/23

01

2021/22

Timeliness of adoption process

Target: above 18%

Time to placement

563

Target: below 400

For children adopted during the past 12 months, an average of 563 days passed between the child entering care and them moving into their adoptive placement. An average of 291 days passed between their placement order being granted and approval of a match with their adopters.

2022/23

Q2

2022/23

Q3

2022/23

Q4

2023/24

01

Time to match

2023/24

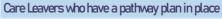
Q2

Sep-23

291

Target: below 120

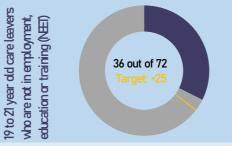
CARELEAVERS

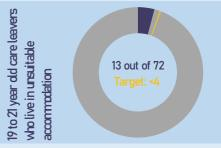


90.2%



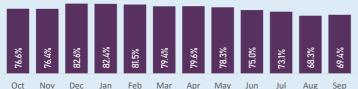


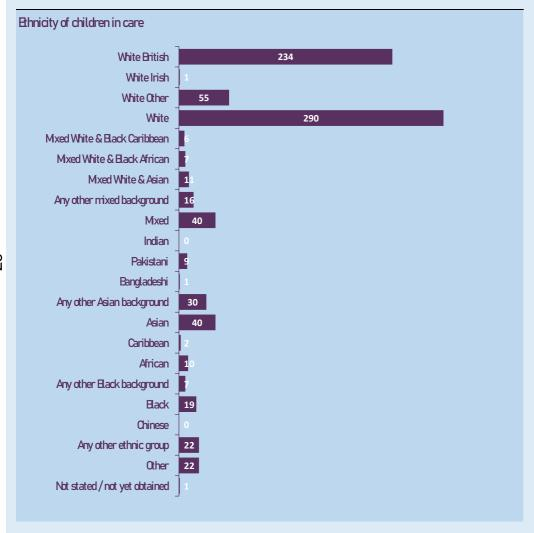




Target: above 93%

36





This page is intentionally left blank